

Table of Contents

Time and Money Math

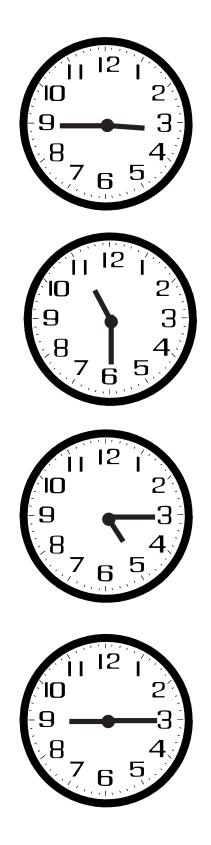
Match the Clock #1 Showtime! **Tick-tock** Match the Clock #2 Draw the Correct Time #1 Draw the Correct Time #2 Draw the Correct Time #3 **Digital Watch** A.M. or P.M. The Penny The Dime The Nickel The Quarter Pennies and Cents **Dimes and Cents** Quarters and Cents Counting Money #1 Counting Money #2 Shopping with Quarters Money in the Bank #1 Money in the Bank #2 Money in the Bank #3 Fruit Stand Farmers Market

Certificate of Completion

Want more workbooks? Join Education.com Plus to save time and money. http://www.education.com/education-plus/

Match the Clock

Draw a line to connect the matching times.



11:30

5:15


9:15

3:45



Showtime!


Draw in the hands of the clock to show the time written below it.



Created by : education.com www.education.com/worksheets

Tick-tock

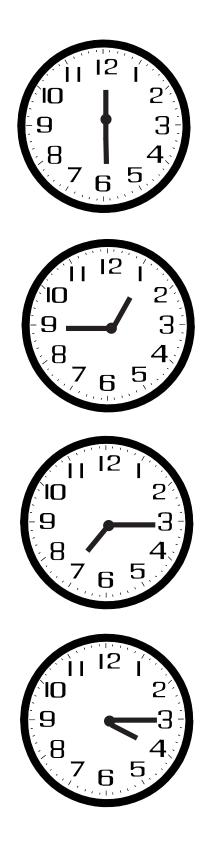
Below each clock, write the time the clock shows.





Match the Clock

Draw a line to connect the matching times.



4:15

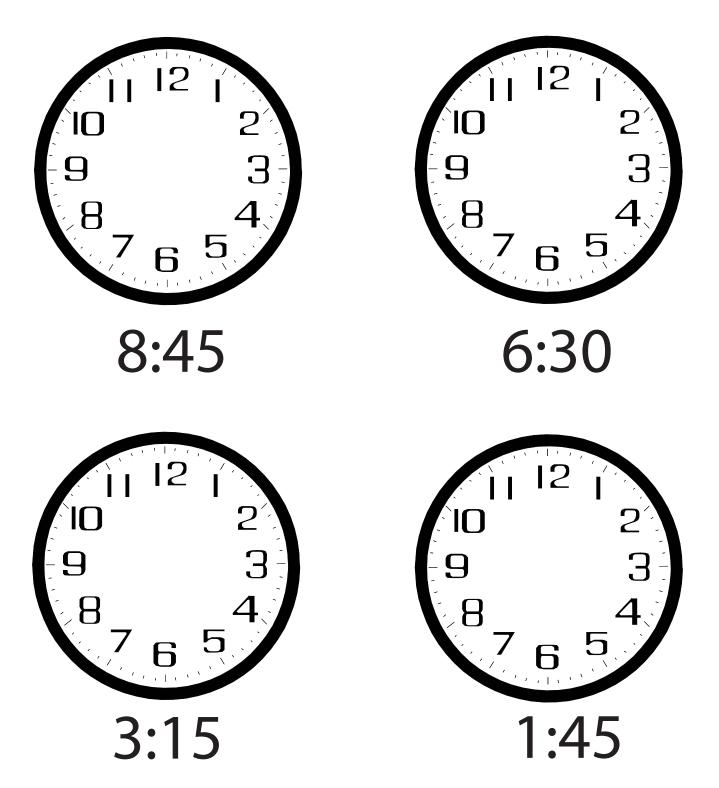
12:30

7:15

1:45



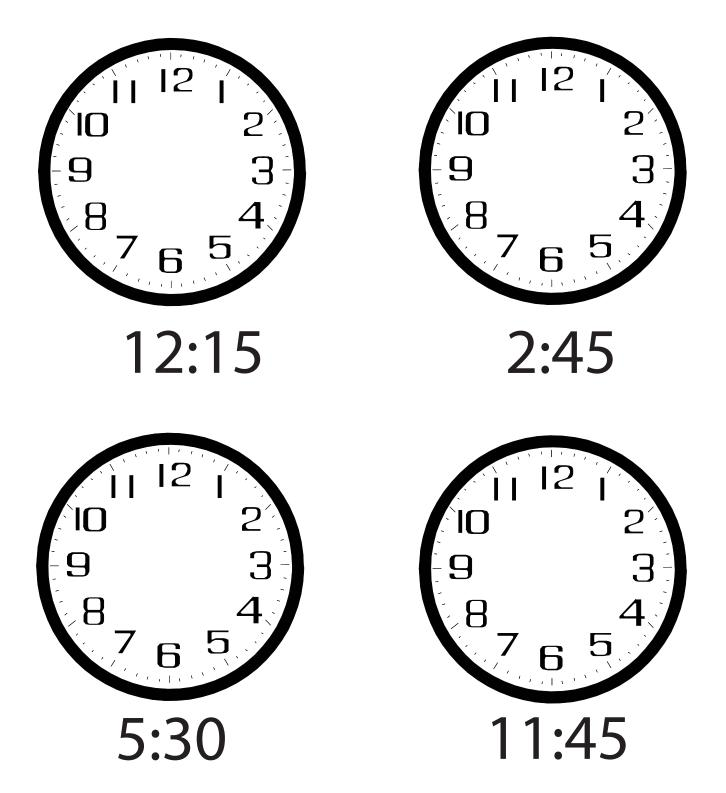
Draw the hands on each clock to express the time shown below it.







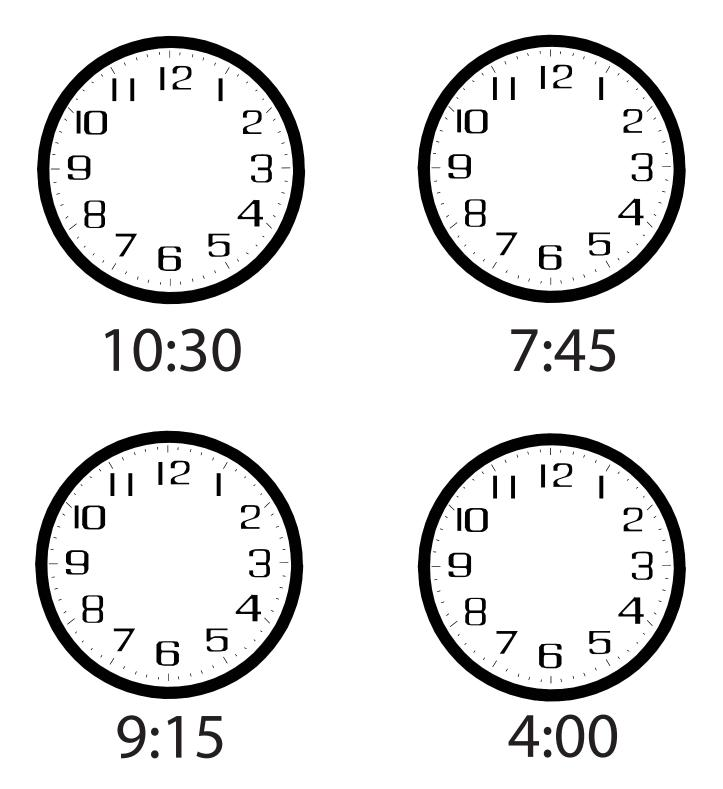
Draw the hands on each clock to express the time shown below it.







Draw the hands on each clock to express the time shown below it.

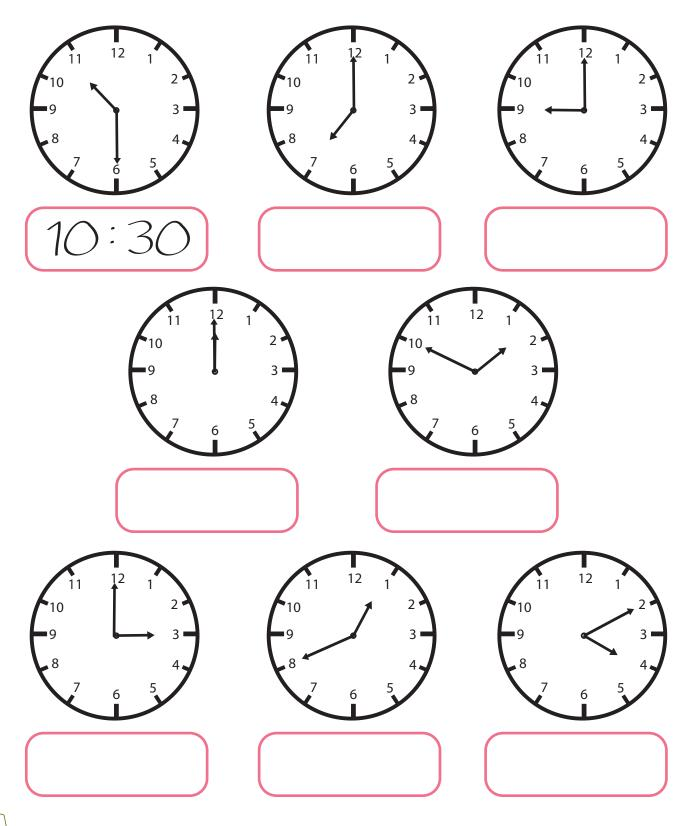








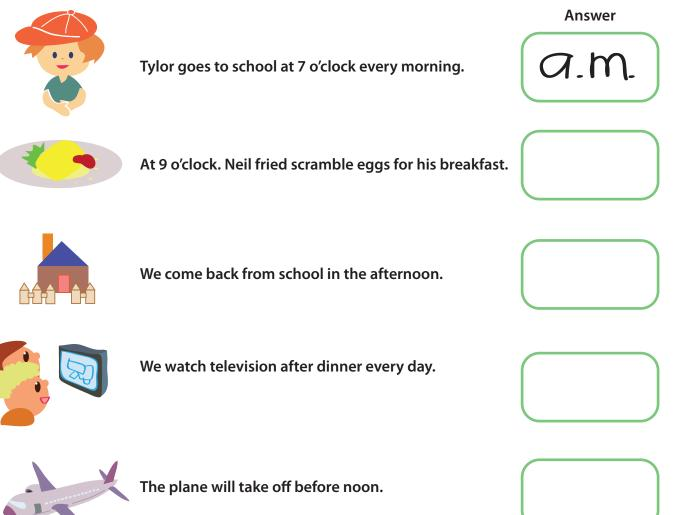
Read the time on the analog watch and write it in digital form. See the example below.







a.m. means "before midday" (12 o'clock at night to 12 o'clock noon). p.m. means "after midday" (12 o'clock noon to 12 o'clock at night). Read the sentences and write whether the events happened in the a.m. or p.m. See the example.





I love bedtime stories.




What about a campfire?

The Penny



The penny is called 1¢, 1 cent, or one cent. Abraham Lincoln was our 16th President and he is on the front of the penny.

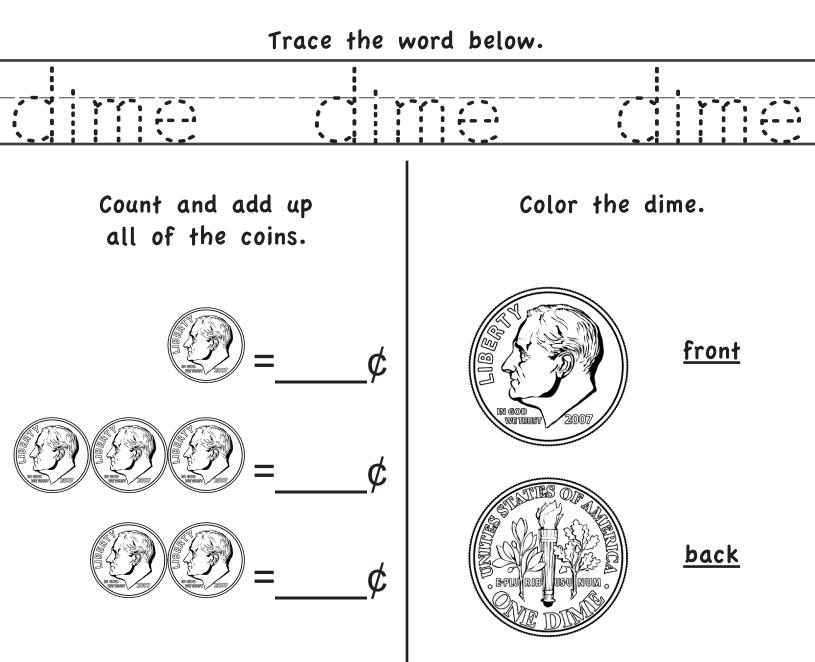
Trace the word below.



The Dime



The dime is called 10¢, 10 cents, or ten cents. Franklin Roosevelt was our 32nd President and he is on the front of the dime.

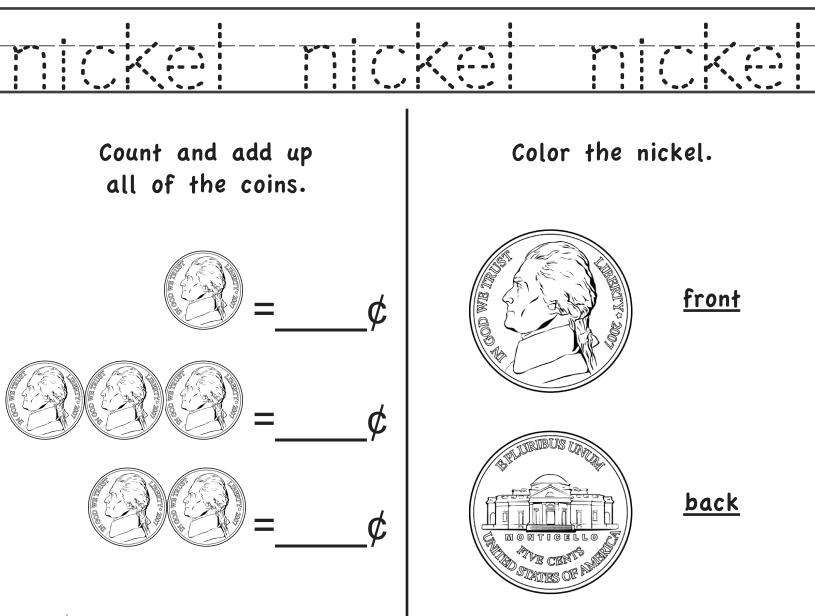


The Nickel



The nickel is called 5¢, 5 cents, or five cents. Thomas Jefferson was our 3rd President and he is on the front of the nickel.

Trace the words below.

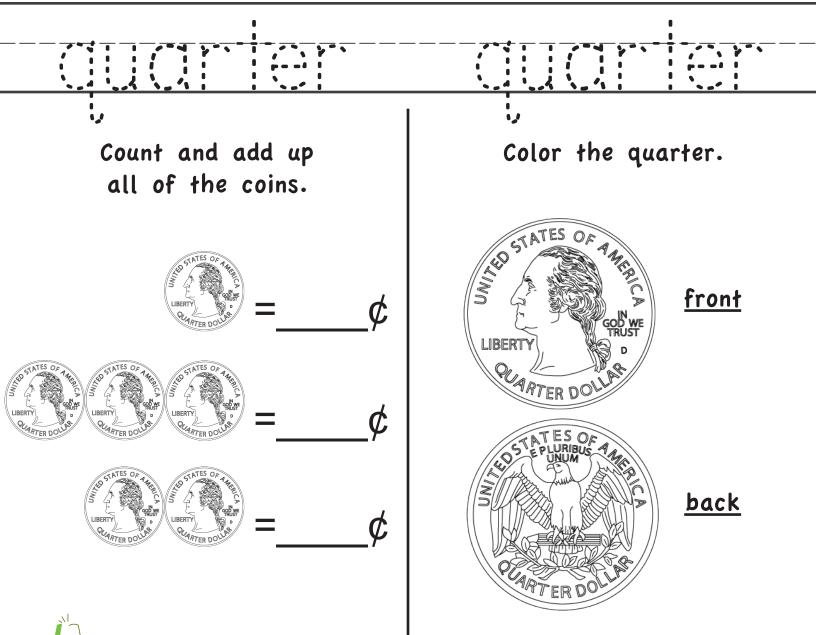


The Quarter



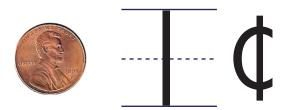
The quarter is called 25¢, 25 cents, or twenty five cents. George Washington was our 1st President and he is on the front of the quarter.

Trace the word below.

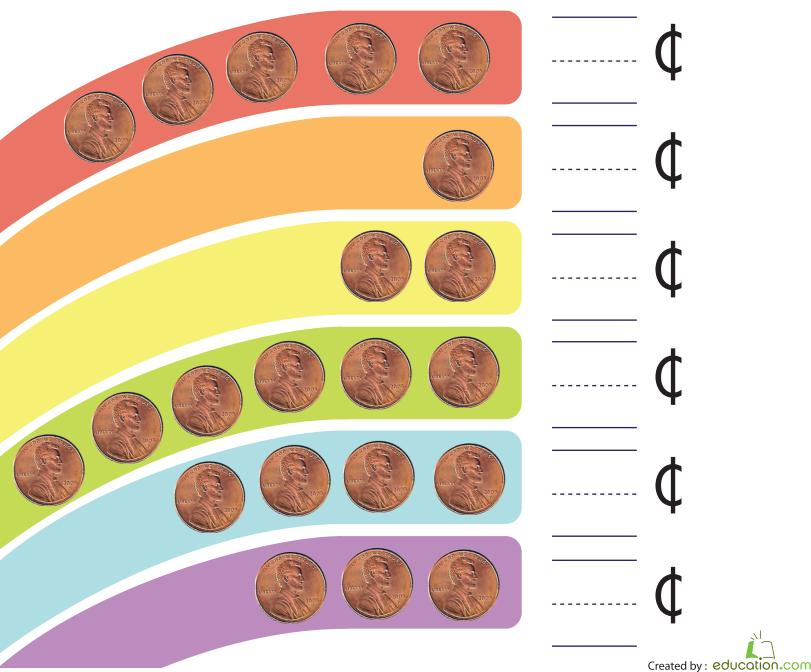


Pennies and Cents

1 PENNY is the same as 1 CENT.



Count the **PENNIES** and write the number of **CENTS** on each line.




www.education.com/worksheets

Dimes and Cents

1 DIME is the same as 10 CENTS.

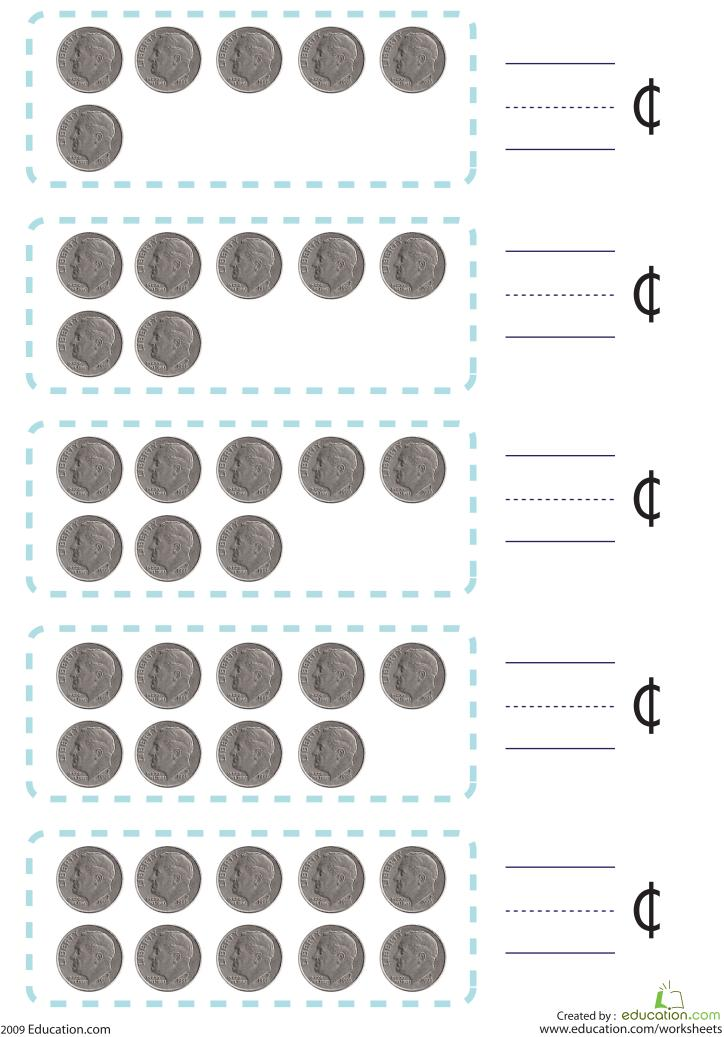


Count the **DIMES** and write the number of **CENTS** on each line.



Copyright 2008-2009 Education.com

Created by : education.com www.education.com/worksheets




Quarters and Cents

1 QUARTER is the same as 25 CENTs.



Count the **QUARTERS** and write the number of **CENTS** on each line.




Count the **QUARTERS** and write the number of **DOLLARS** on the line.



www.education.com/worksheets



Cut out the coins and glue them to equal the amount shown.

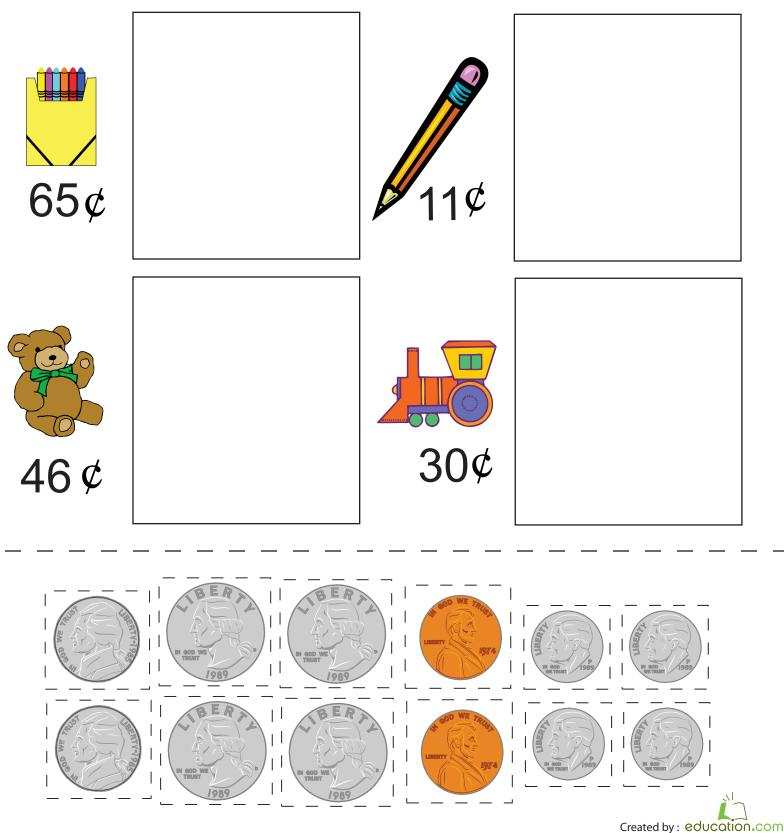


Copyright 2008-2009 Education.com

www.education.com/worksheets

Counting Money

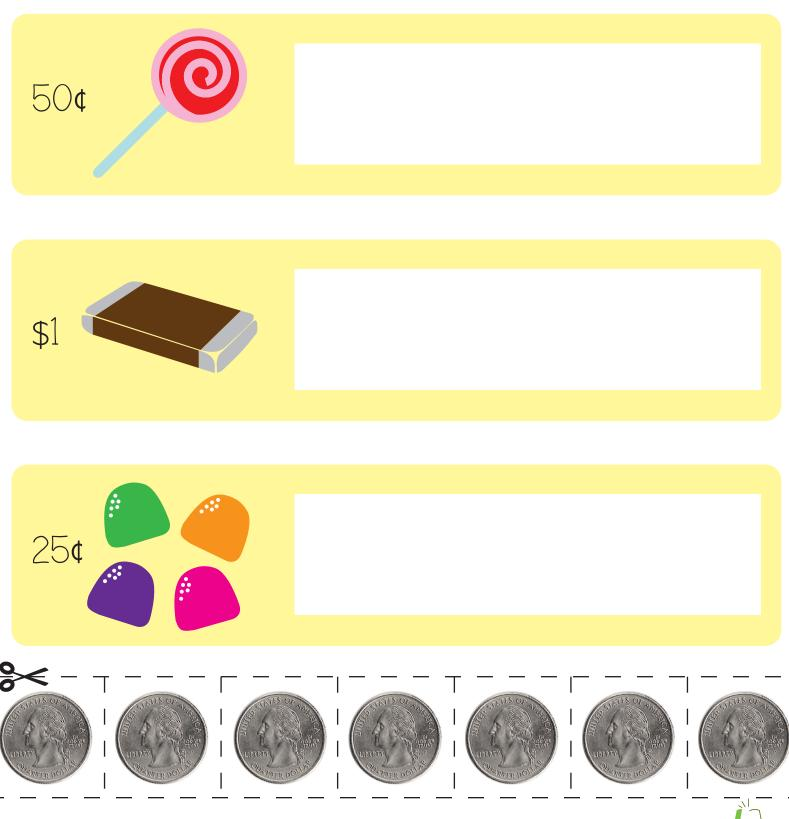
Cut out the coins and glue them to equal the amount shown.



www.education.com/worksheets


Shopping with Quarters


How many quarters do you need to buy each piece of candy? Cut out the quarters and glue the correct amount next to the candy.



Copyright 2008-2009 Education.com

Created by : education.com www.education.com/worksheets







Fruit Stand

Read the price for each fruit. Draw a line to the money you need to buy it.



Farmers Market

Next to each item is the the amount of money you need to buy the item. Count the coins and write how much each item costs.

