Subtraction:

Facts Practice



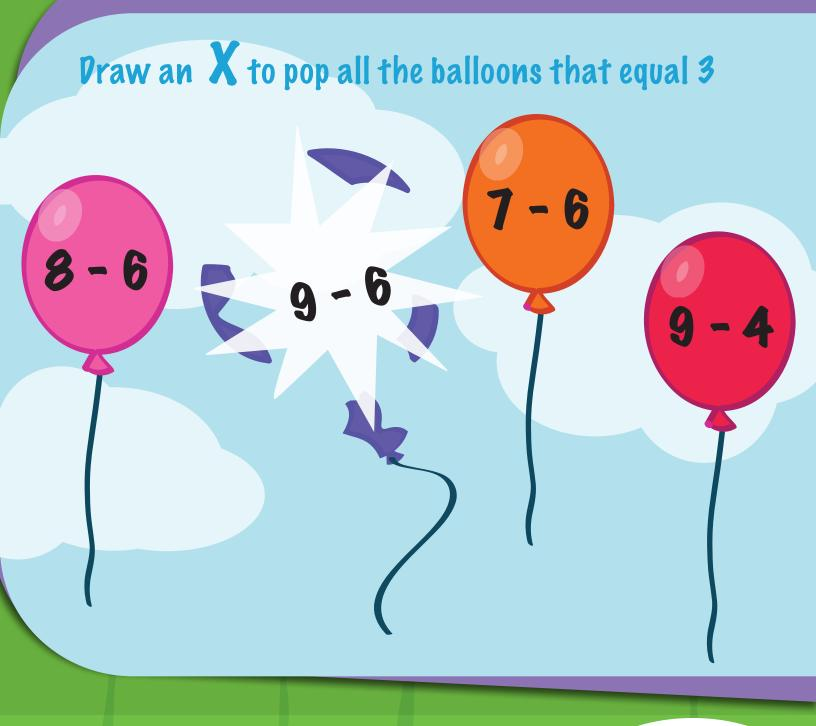




Table of Contents

Subtraction: Facts Practice

Coloring Subtraction Subtraction Surprise! #1 Find the Difference Subtraction Surprise! #2 Fishing for Answers #1 Simple Subtraction: Two-Digit Subtraction #1 Fishing for Answers #2 Baseball Subtraction Odd or Even? Practice Subtraction Basketball Subtraction Balloon Buster Simple Subtraction: Two-Digit Subtraction #2 Problem Solving Math-Go-Round: Subtraction

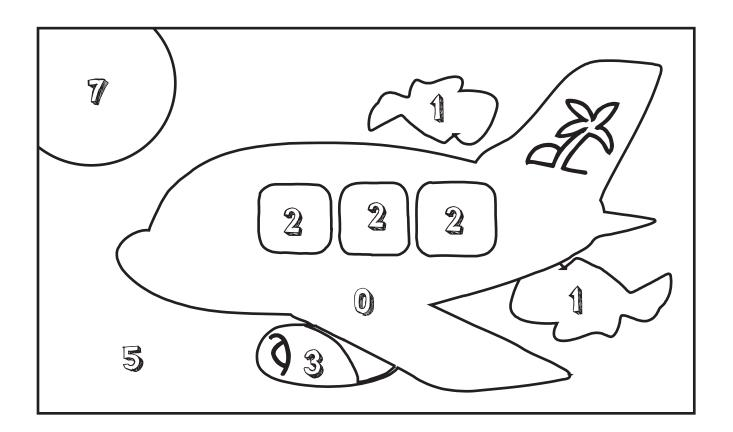
Certificate of Completion

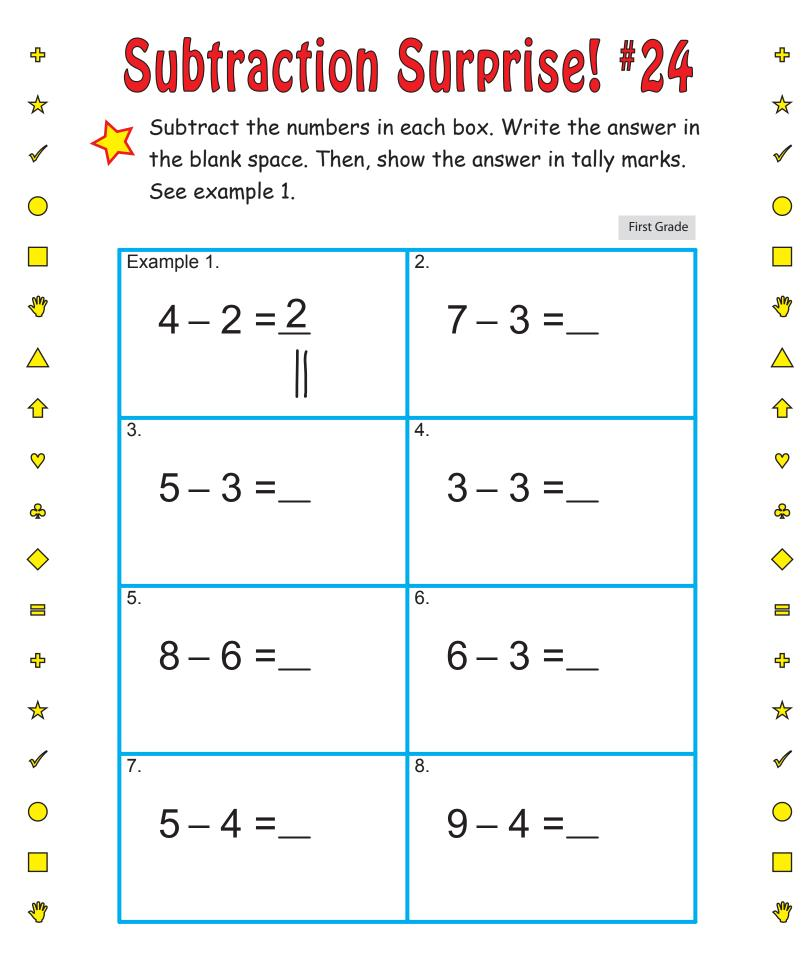
Want more workbooks? Join Education.com Plus to save time and money. http://www.education.com/education-plus/



Find the answer to each problem, then use the numbers to color the picture.



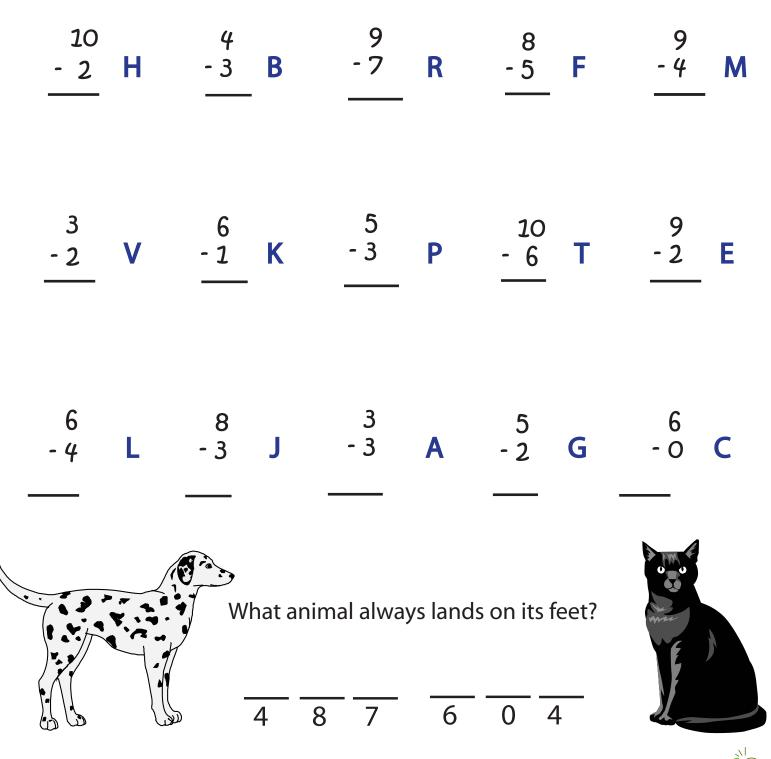




education.com Copyright 2009-2010 Education.com

Find the Difference

Subtract to find the answer to each problem. Then use the letters next to each equation to find out the answer to the question.



Created by : education.com www.education.com/worksheets

Copyright 2008-2009 Education.com

Subtraction Surprise! #7

Subtract the numbers in each box. Write the answer in the blank space. Then, show the answer in tally marks. See example 1.

First Grade

÷

☆

 \checkmark

 \bigcirc

~

 \wedge

 \wedge

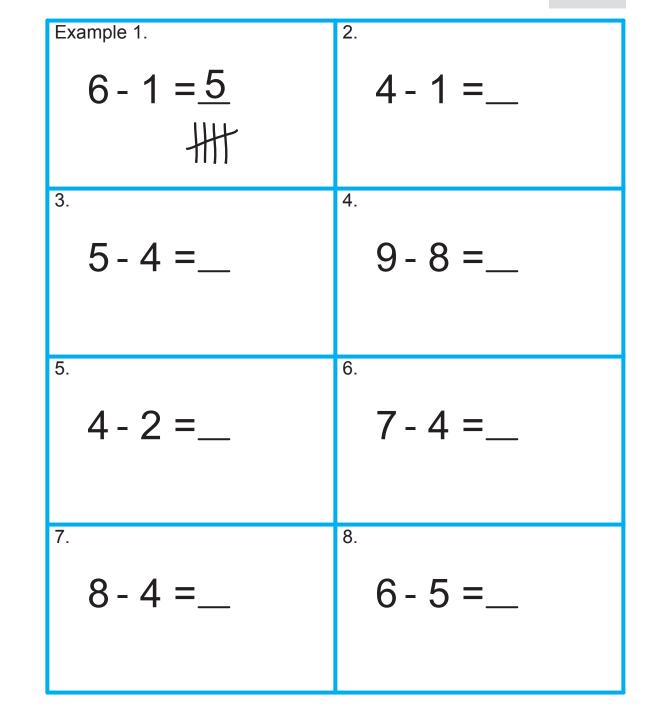
 \heartsuit

ക

÷

 \bigstar

SM/



÷

☆

 \checkmark

 \triangle

 \heartsuit

æ

 \diamond

÷

☆

 \checkmark

₰

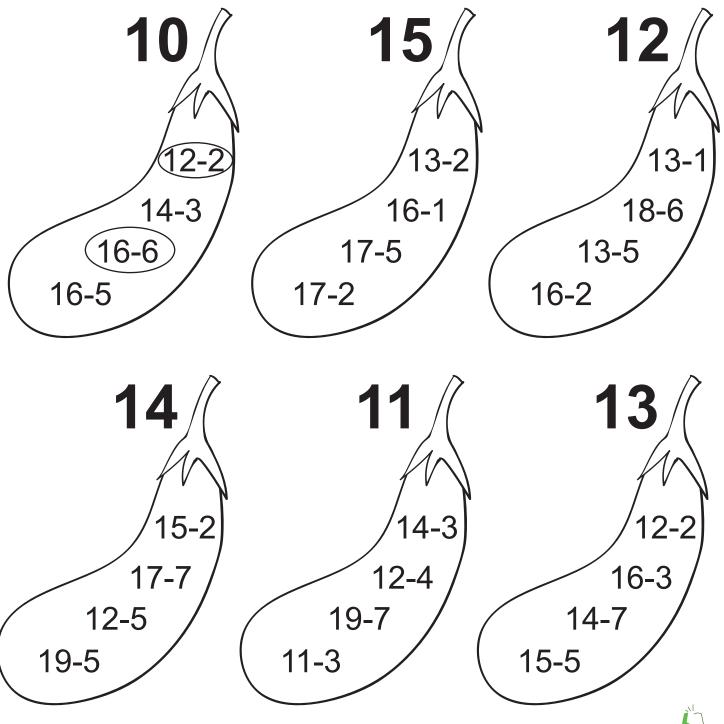
Fishing for Answers #1

Circle the fish below that show ways of making 10.



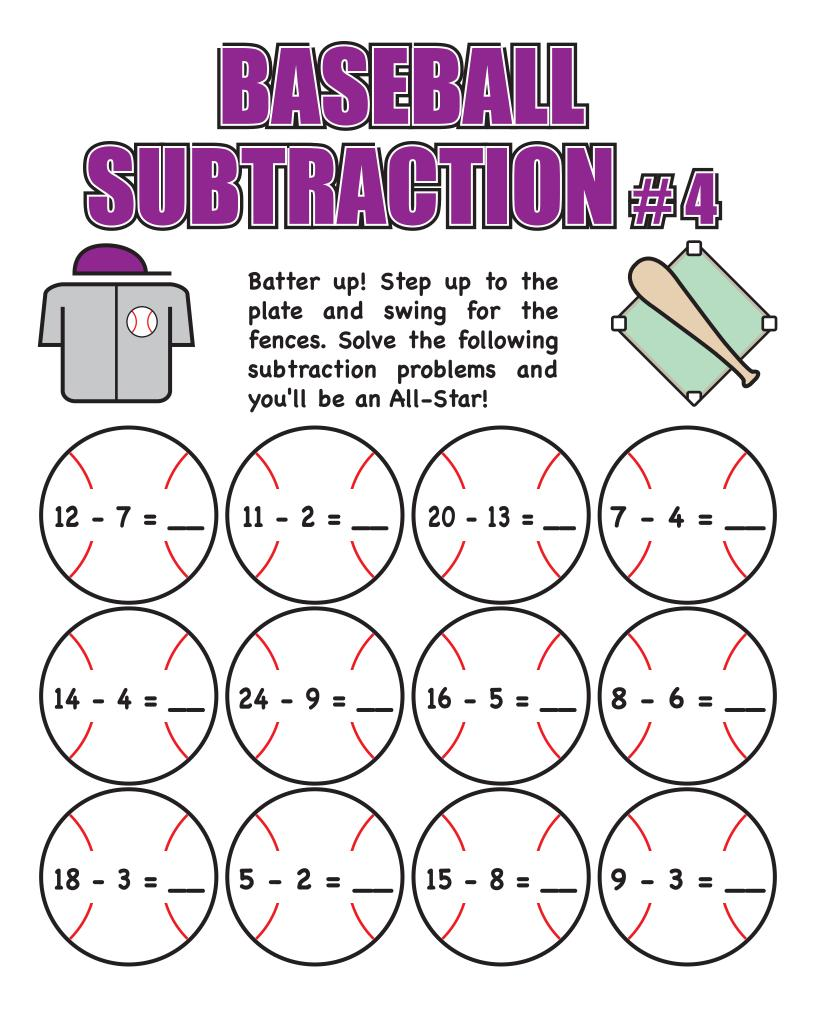


Subtract the numbers inside the eggplant and circle the ones that match up to the number on the top.



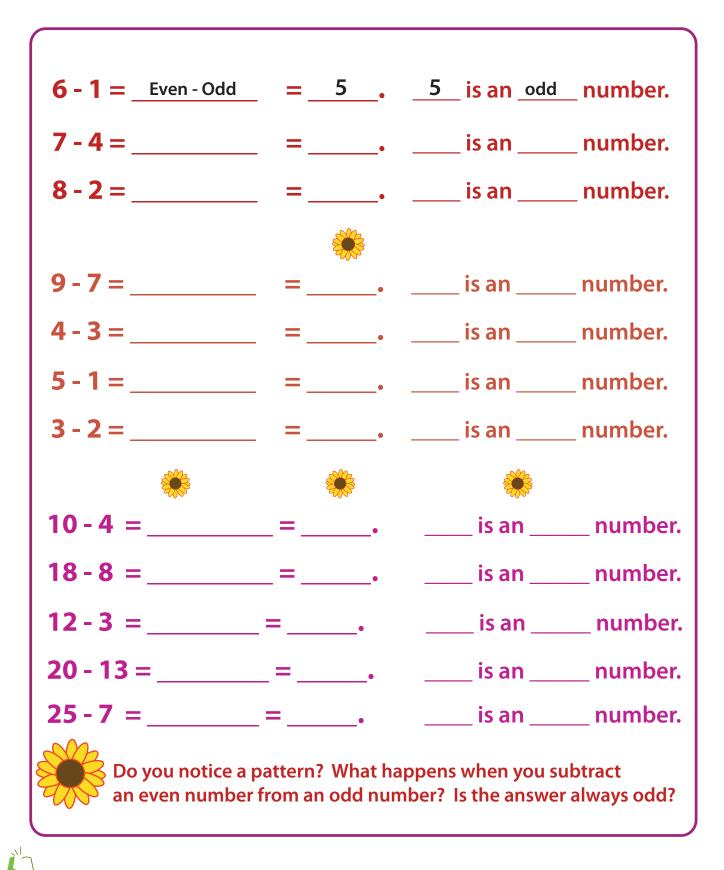


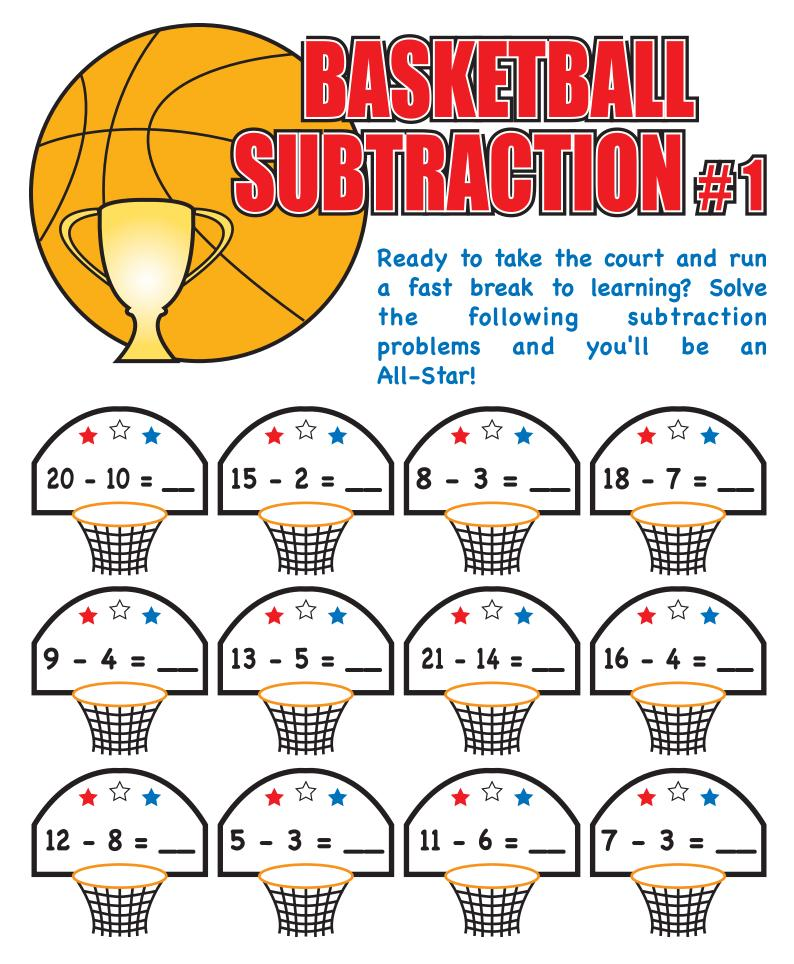





Odd or Even?: Practice Subtraction

Tell whether the numbers are odd or even. Then find the answer. Is the difference odd or even?






Created by : education.com www.education.com/worksheets





Subtract the numbers inside the pumpkin and circle the ones that match up to the number on the top.



created by: education.com www.education.com/worksheets

Problem Solving

Read each story problem and solve.

There are 3 fish in a group. 2 more fish joined them. How many are all together now? 2 jellyfish are pink. 1 is purple. How many jellyfish in all?

_____ fish

_____ jellyfish


There are 4 starfish. 2 hid behind the seaweed. How many are left? There were 8 shells. A diver took 5 of them. How many shells are left?

____ starfish

— shells

Created by: education.com

www.education.com/worksheets





Subtraction | Difficulty: $\star \star \star \star \Leftrightarrow$

Find a friend and practice your subtraction skills. Find two coins or game pieces and place them on the square labeled **START**. Choose one of the problems to solve and move your game piece clockwise around the board to that problem's answer.

Keep track of the number of corners you go around on each move. For each one, give yourself a point. The player with the most points at the end is the winner.

Keep score with the table below.



+I Point	146	488	389	174	+I Point
357	145 <u>- 76</u>	425 - 68	272 - 98	349 <u>- 83</u>	357
446	514 <u>- 68</u>	260 <u>- 72</u>	341 <u>- 69</u>	506 - 18	188
272	352 <u>- 95</u>	431 <u>- 76</u>	132 <u>- 68</u>	233 - 87	64
257	486 - 97	242 - 93	312 - 44	180 - 91	149
1 Point	268	355	89	69	+I Point

Copyright 2010-2011 Education.com

www.education.com/worksheets created by: education.com

