Navigating Numbers 1-100



3	1		3	4	5			8	9	
		12		14			17	18		20
	21	22			25	26		28		
			33	34		36			39	40
	41		43				47	48		
	51				55	56		58	59	
		62	63		65				69	70
		72		74			77	78	79	
	81		83		85	86			89	
Je Jo	91				95		97	98		



Table of Contents

Navigating Numbers 1-100

Missing Numbers **Busy Bee** Egg-tastic Counting from 50 to 100 Before, After and Between Count by Twos Hippity Hop Count by Fives Missing Numbers: Counting by Fives Skip Count by 10 Rounding to 10 Skip Counting Practice Skip Counting by 2s, 5s and 10s Counting to 150 Counting on Bananas A Puppy and A Gone: Odd Numbers **Number Patterns** Missing Numbers: 1-100

Certificate of Completion

Number Jigsaw: 1-100 Hundreds of Pieces

Missing Numbers

Fill in the missing numbers in the Chart.

1		3	4	5	6		8	9	10
11		13	14		16	17	18		20
21	22		24	25	26		28	29	30
31	32	33	34	35	36	37	38	39	
	42		44		46	47	48	49	50
51	52	53	54	55	56	57		59	60
61		63		65		67	68	69	
71	72		74	75	76		78	79	80
	82	83	84		86	87	88	89	90
91	92		94	95		97	98		100

Busy Bee

Help Benny the Bee fill in the missing numbers in his honeycomb.



1		3	4	5			8	9	
	12		14			17	18		20
21	22			25	26		28		
		33	34		36			39	40
41		43				47	48		
51				55	56		58	59	
	62	63		65				69	70
	72		74			77	78	79	
81		83		85	86			89	
91				95		97	98		

Egg-tastic

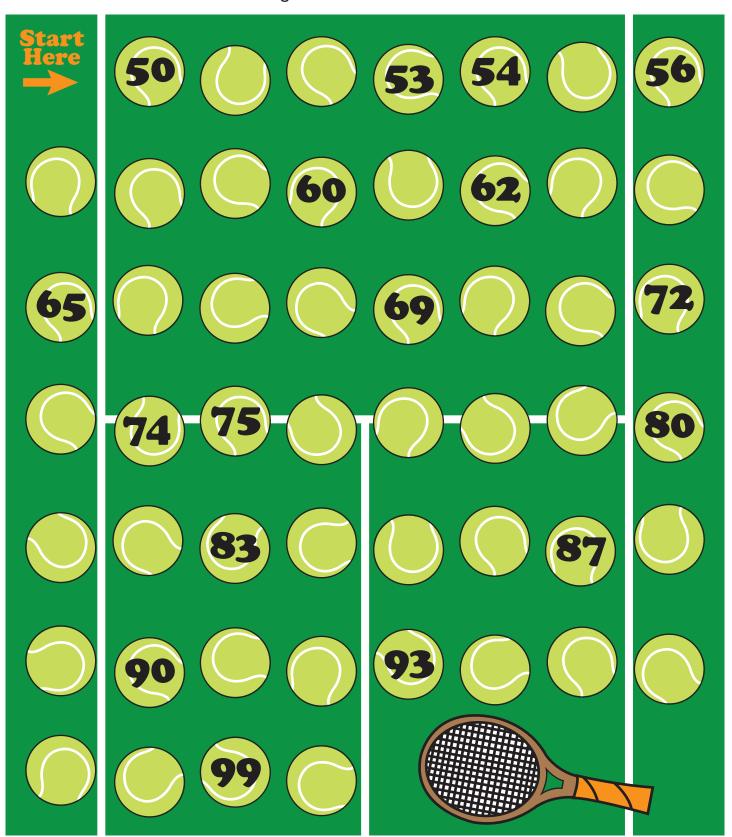
Fill in the missing numbers.



1 2			5		7	8		
		14	15		17		19	20
21	23			26		28	29	
32	33	34		36	37			
41 42			45		47	48		50
51	53		55	56		58		
	63	64			67	68	69	70
71 72			75		77		79	80
	83	84	85	86		88	89	
91	93		95			98		

Counting from 50 to 100

Charlie accidentally spilled his bucket of tennis balls all over the court. He's already picked up the first 50. Can you help him pick up the rest of his tennis balls by counting the balls left on the court?



Before, After and Between

Fill in the missing numbers that come before, after or between the numbers shown.

23, ____, 25



____, 60, 61

38, 39, ____

____ , 12, 13

19, ____, 21

____ , 55, ____


46, 47, ____



89, ____, 91

Count by Twos

Fill in the missing numbers on the bubbles.



If there were three more bubbles, what number would be on the last bubble?



Hippity Hop

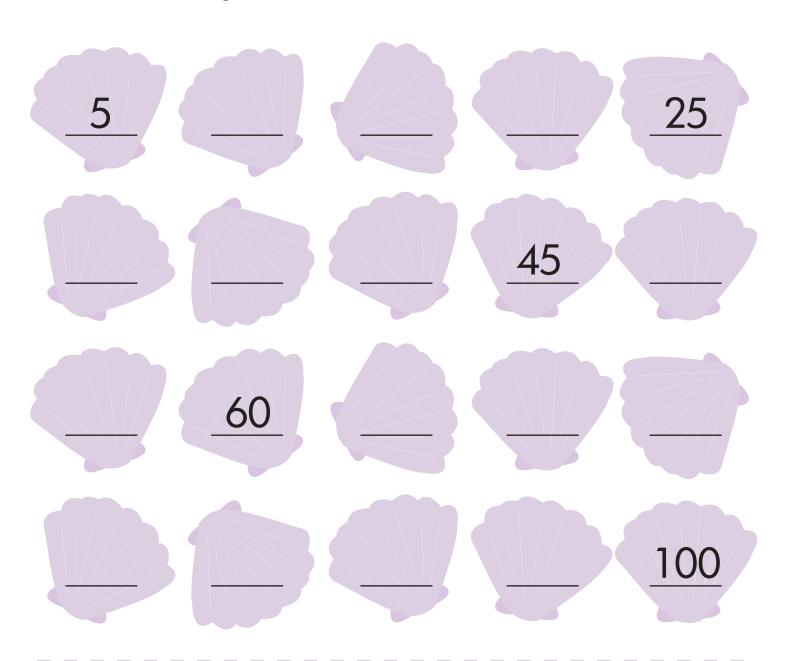
Help Freddy the Frog fill in the missing numbers on the lily pads.




	3	5	7	9
11	13	15	17	19
21	23	25	27	29
31	33	35	37	39
41	43	45	47	49
51	53	55	57	59
61	63	65	67	69
71	73	75	77	79
81	83	85	87	89
91	93	95	97	99

Count by Fives

Fill in the missing numbers on the shells.



If there were three more shells, what number would be on the last shell?



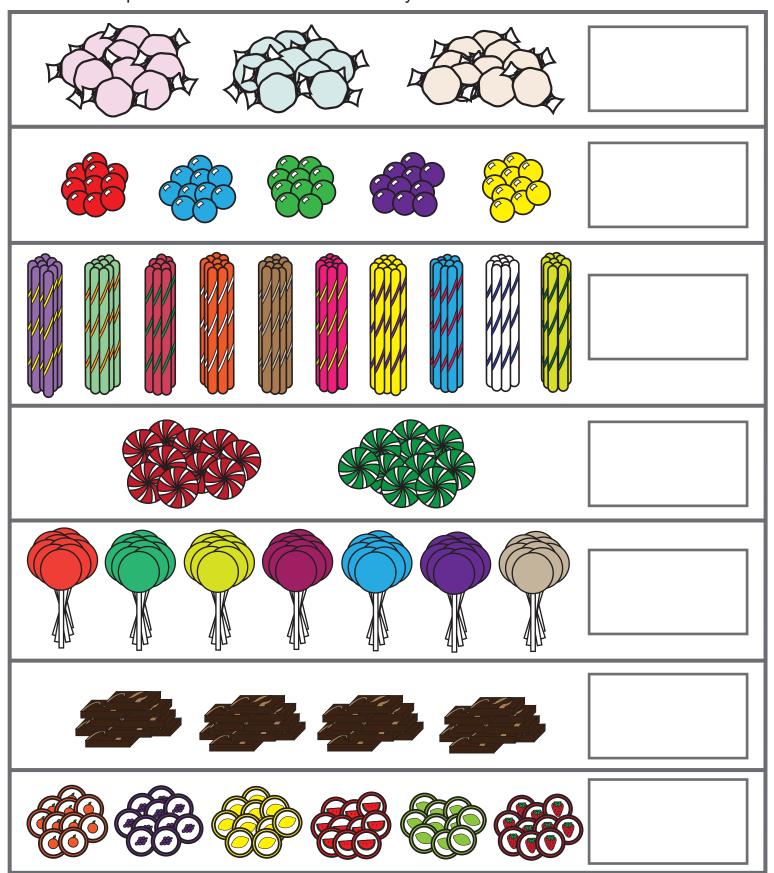
Missing Numbers Counting by 5s

Fill in the missing numbers in the Chart.

		<u> </u>	(16 (111331)	ing fruitipers) a C.		
1	2	3	4	6	7	8	9	
11	12	13	14	16	17	18	19	
21	22	23	24	26	27	28	29	
31	32	33	34	36	37	38	39	
41	42	43	44	46	47	48	49	
51	52	53	54	56	57	58	59	
61	62	63	64	66	67	68	69	
71	72	73	74	76	77	78	79	
81	82	83	84	86	87	88	89	
91	92	93	94	96	97	98	99	
			•					<u> </u>

Skip Count by Ten


Each pile has ten candies in it. Count by tens and write the total in the box.



Rounding to 10


Round the numbers below to the nearest 10. The first one has been done for you.

$$31 = 30$$




SKIP COUNTING PRACTICE

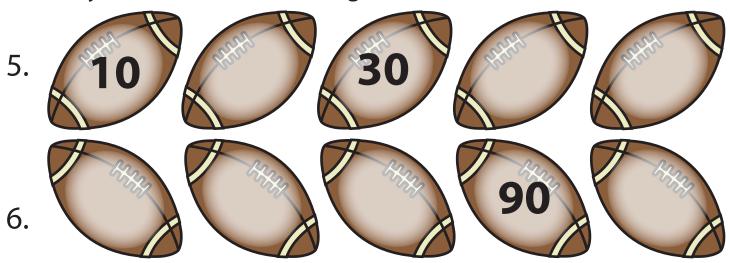
Count by 2s. Write in the missing numbers:



Count by 5s. Write in the missing numbers:



Count by 10s. Write in the missing numbers:



Skip Counting by 2s, 5s and 10s

- 1. Count by 2s and trace a red border around each box that you land on.
- 2. Then count by 5s and place a blue circle around the number in each box that you land on.
- 3. Finally, count by 10s and place a green X over the number in each box that you land on.

1	2	3	4	5	6	7	8	9	10
11	12	13	14	15	16	17	18	19	20
21	22	23	24	25	26	27	28	29	30
31	32	33	34	35	36	37	38	39	40
41	42	43	44	45	46	47	48	49	50
51	52	53	54	55	56	57	58	59	60
61	62	63	64	65	66	67	68	69	70
71	72	73	74	75	76	77	78	79	80
81	82	83	84	85	86	87	88	89	90
91	92	93	94	95	96	97	98	99	100

Challenge

 If you keep counting on from 100, what is the next number you will trace in red 	1.	If you ke	ep counting	on from 10	00, what is the	next number you v	vill trace in red
---	----	-----------	-------------	------------	-----------------	-------------------	-------------------

- 2. If you keep counting on from 100, what is the next number you will circle in blue?
- 3. If you keep counting on from 100, what is the next number you will X in green?

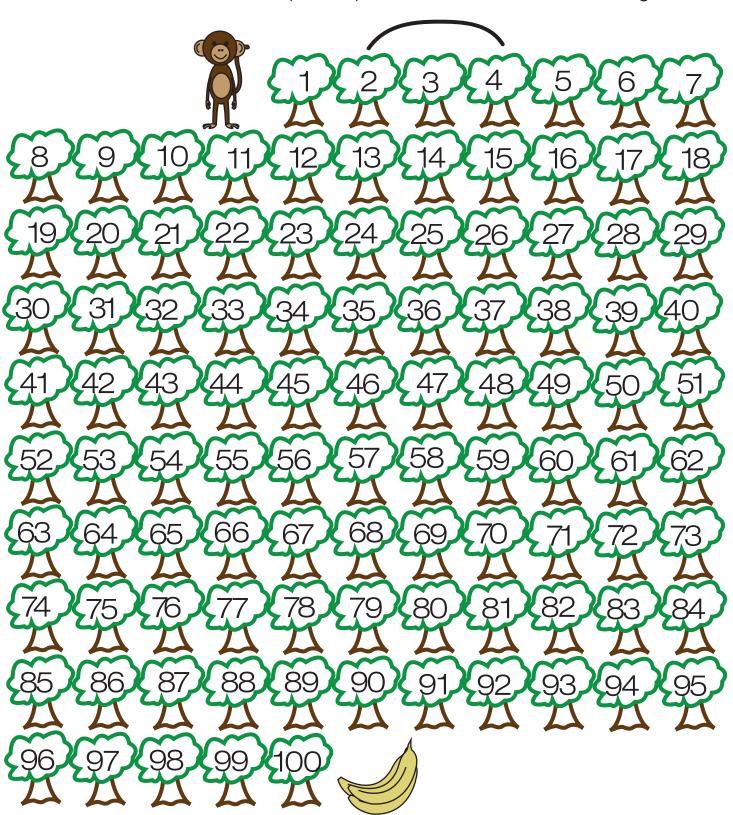
Counting to 150

Use this chart to help you count past 100! Fill in the missing numbers starting with 101.

1	2	3	4	5	6	7	8	9	(10)
11	12	13	14	15	16	17	18	19	20
21	22	23	24	25	26	27	28	29	30
31	32	33	34	35	36	37	38	39	40
41	42	43	44	45	46	47	48	49	50
51	52	53	54	55	56	57	58	59	60
61	62	63	64	65	66	67	68	69	70
71	72	73	74	75	76	77	78	79	80
81	82	83	84	85	86	87	88	89	90
91	92	93	94	95	96	97	98	99	100
			\bigcirc						
	\mathcal{X}								

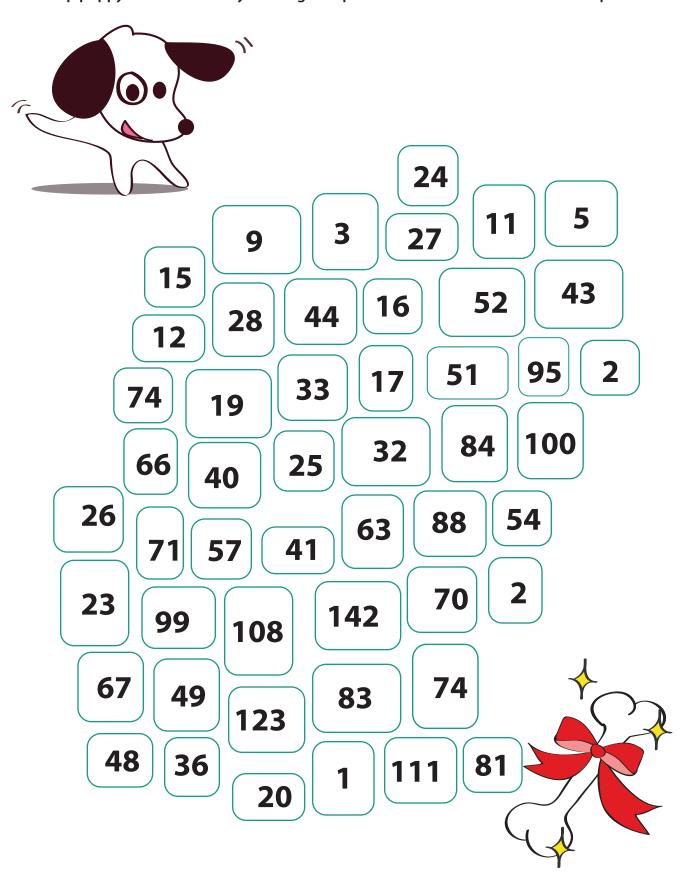
Counting on Bananas

Can you help Milo the Monkey find his bunch of bananas? Connect the even numbers (in order) to show Milo which trees to swing to!



A Puppy and A Bone: Odd Numbers

Help puppy fetch his bone by coloring the spaces with odd numbers to show the path.



Number Patterns

- 1. Draw a star over the number 32. Now circle the number that is 10 more than 32. Now circle the number that is 10 less than 32. Can you see a pattern forming? Complete this row on the hundreds chart using stars and circles.
- 2. Find the number 3 and color that box red. Now skip-count by 3s all the way down the hundreds chart. Color each box you land on red as well. Can you see a pattern forming?
- 3. Find the number 5 and put a blue X in that box. Start counting by 5s until you get to the end of the nundreds chart. Place a blue X in each box you land on. Can you see a pattern forming?

1	2	3	4	5	6	7	8	9	10
11	12	13	14	15	16	17	18	19	20
21	22	23	24	25	26	27	28	29	30
31	32	33	34	35	36	37	38	39	40
41	42	43	44	45	46	47	48	49	50
51	52	53	54	55	56	57	58	59	60
61	62	63	64	65	66	67	68	69	70
71	72	73	74	75	76	77	78	79	80
81	82	83	84	85	86	87	88	89	90
91	92	93	94	95	96	97	98	99	100

4. Now look at your hundreds chart carefully. Do any of the patterns you made overlap? Use the empty space below to write down all of the numbers from the hundreds chart that shared more than one pattern. Don't forget to separate all of your numbers using a comma!

**Challenge: Can you write all of your answers in order from smallest to largest? Give it try



Missing Numbers: 1-100

This hundreds chart is missing some numbers. Use your knowledge of number patterns to fill in the chart! You may work in any order you choose! Which pattern is easiest to fill in? You decide!

1	2	\uparrow	4	5	6	†	\uparrow	9	10
11	\bigstar	13	14	\bigstar	\bigstar	17	18	19	20
21	22	23	\bigstar	25	\bigstar	27	28	29	\uparrow
	32	33	34	35	36	\uparrow	38		40
41	42		44		46	47		49	50
51			54	55	56	57	58	59	
61	62	63		65		67	68		70
	72	73	74	75	76			79	80
	82	83		85	86	87		89	90
91	\uparrow	93	94	95	\uparrow	97	98	†	100

Number Jigsaw: 1-100

Cut this hundreds chart into jigsaw pieces using the colored lines as a guide. Then mix up the pieces and try to put them back together again! Play again with a friend!

1	2	3	4	5	6	7	8	9	10
11	12	13	14	15	16	17	18	19	20
21	22	23	24	25	26	27	28	29	30
31	32	33	34	35	36	37	38	39	40
41	42	43	44	45	46	47	48	49	50
51	52	53	54	55	56	57	58	59	60
61	62	63	64	65	66	67	68	69	70
71	72	73	74	75	76	77	78	79	80
81	82	83	84	85	86	87	88	89	90
91	92	93	94	95	96	97	98	99	100

Hundreds of Pieces!

Use your knowledge of the hundreds chart to fill in the empty boxes on the puzzle pieces below!

